## RELATIONSHIP BETWEEN ORGANIZATION ANTECEDENT, JOB SATISFACTION AND KNOWLEDGE SHARING PRACTICES AMONG ACADEMICIAN AT MALAYSIA RESEARCH UNIVERSITIES.

Nurfarahin Jasmine See Abdullah, Ismi Arif Ismail, Khairuddin Idrus, & Steven Eric Krauss @Abdul Lateef Abdullah Department of Professional Development and Continuing Education, Faculty of Educational Studies, Universiti Putra Malaysia, 43400 Serdang, Selangor. <u>njsa1863@outlook.com</u>

#### Abstract

The purpose of this research is to find out the relationship between organization antecedent, job satisfaction and knowledge sharing practices among academician at Malaysia Research Universities. The theory of this research are organization antecedent has a relationship with job satisfaction and knowledge sharing practice and job satisfaction has relationship with knowledge sharing practices and this is single mediation. The variables in this research for organizational antecedent consist of people, organization, and technology while else job satisfaction consists of job, salary, promotion, supervisor and co-worker, as for knowledge sharing practice consist of socialization, externalization, combination and internalization. Utilizing the multiple perspective for organization antecedent, theory of needs for job satisfaction and SECI for knowledge sharing practice. The data analysis measured this research were using software of statistical software for social science (SPSS) version 22 and measuring for structural equation modelling (SEM) software for analysis of moment structures (AMOS) version 22. The findings of this survey confirm the hypothesized relationship proposed in the theoretical model. Specifically, the results the relationship of organizational antecedent, job satisfactions and knowledge sharing practice. This inquiry adds up to several theoretical contributions and offers further insight on knowledge sharing practice among academician in research universities. Methodological and practical implications were discussed. This research served to prepare a segment in a more inclusive global picture of independent variable that organization antecedent, mediator variable for job satisfactions and dependent variable that knowledge sharing practice.

**Keywords:** *Knowledge Sharing Practice, Organizational Antecedent, Job Satisfaction, SECI, Theory of Needs* 

#### **INTRODUCTION**

An organization that remains competitive and innovative is viewed in knowledge sharing (KS) as an important platform. For the knowledge sharing (KS) researcher believed that the participant who practices, sharing of knowledge would increase goodwill in human resource development. In other words, the unwillingness to share knowledge becomes an issue as well as to manage it. This research is to explore in developing a framework for human resource development (HRD) that is organizational antecedent (OA) towards knowledge sharing practice (KSP) among academician within the capacity of Research Universities (RU) from the Malaysia higher education institution (MHEI).

Knowledge-sharing is an important action for an organization whether it takes a breather in the public, private or in the civil society to enhance learning, to improve efficiencies and to build better organizations. Sharing of knowledge has been a long practice in many subjects, ranging from social skills, to research development, to governments informing the public on a range of subject topics. In relation to this, the researcher does not deny that the research on knowledge-sharing practice (KSP) would be meaningful to academicians in higher education institutions, in order for them to be able to research any problems pertinent to the topic such as the extent to which sharing of knowledge is assumed among the faculty members themselves. This research report will also await at the knowledge-sharing practice in depth, and its significance to academician in institutions of higher learning. Mentioned by Ipe, M. (2003), knowledge-sharing is vital, to assure that knowledge grows and Nonaka and Takeuchi (1995) have added to this that knowledge increases when it is dealt.

## **RESEARCH OBJECTIVE**

Here the principal objective of this study is to occupy the gap by providing empirical evidence on the organizational antecedent, job satisfaction and knowledge sharing practices in the context of research universities. In this regard, an investigation is carried out on the organizational antecedent, job satifaction and knowledge sharing practice of the respondents and whether there are significant in organizational antecedents that are human, organization and technology towards job satisfaction and knowledge saharung practice. The relationship between organizational antecedent, job satisfaction and knowledge sharing practices are name single mediation.

## ORGANIZATIONAL ANTECEDENT

## Human Factors

Knowledge resides within individual and KS behavior is determined by a person, therefore the study focuses on two dimensions of personal perspective namely, attitude and feeling of enjoyment in helping others. For an individual to possess positive attitude and personality to share knowledge (Sveiby and Simons, 2002). It is believed that normative commitment is believed to further the process of KS.

## **Organizational Factors**

Knowledge sharing and human resource development, stress that creates managing environment for social interaction and collaboration is essential for knowledge sharing.

## **Technology Factors**

The "hard" issue or factor which includes technical aspects of using technology is important to facilitate KS (Van den Hooff and de Ridder, 2004; Stoddart, 2001; Song, 2002).

## JOB SATISFACTION

The job satisfaction has been developed in many ways by many different researchers and practitioners. Definitions in organizational research are that of Locke (1976), who defines job satisfaction as "a pleasurable or positive emotional state resulting from the appraisal of one's job or job experiences". Others have fixed it as simply how content an individual is with his or her occupation; whether he or she likes the task or not. It is taxed at both the planetary level (whether or not the person is satisfied with the job overall), or at the facet level (whether or not the person is met with different prospects of the business). Spector (1997) lists fourteen common facets that are appreciation, communication, coworkers, fringe benefits, job conditions, the nature of the work, organization, personal growth, policies and procedures, publicity opportunities, recognition, security, and supervision). As in this study of job satisfaction refer to the job satisfaction index that are job, salary, promotion, supervisor, and coworkers.

## **KNOWLEDGE SHARING PRACTICES**

This is related to how knowledge sharing practices are going to be institutionalized and become a culture in an organization. This research examines how knowledge is being shared within an organization such as, between individuals, colleagues, departments, as well as between the head of departments to academic staff and with other institutions. To build knowledge sharing practices as a civilization, knowledge must be effectively shared and an organization must facilitate the operation.

## Socialization

This dimension explains Social interaction as tacit to tacit knowledge transfer, sharing tacit knowledge through face-to-face or share knowledge through experiences. For example, meetings and brainstorm can support this sort of interaction. Since tacit knowledge is hard to formalize and often time and space specific, tacit knowledge can be gained only through shared experience, such as spending time together or being in the same surroundings. Socialization typically occurs in a traditional apprenticeship, where apprentices learn the tacit knowledge needed in their craft through hands-on experience, rather than from writing manuals or texts (Nonaka & Takeuchi 1995).

## Externalization

Between tacit and explicit knowledge by Externalization (publishing, articulating knowledge), developing factors, which embed the combined tacit knowledge which enable its communication. For example, concepts, images, and written documents can stand this sort of interaction. When tacit knowledge is made explicit, knowledge is crystallized, so permitting it to be shared by others, and it becomes the basis of fresh cognition. Concept creation in new product evolution is an exemplar of this transition operation (Nonaka & Takeuchi 1995).

## Combination

Explicit to explicit, by Combination (organizing, integrating knowledge), combining different types of explicit knowledge, for example building prototypes. The creative utilization of computerized communication networks and large-scale databases can support this mode of knowledge conversion. Explicit knowledge is collected from inside or outside the establishment and then combined, edited or processed to make new knowledge. The new explicit knowledge is then distributed among the members of the governing body (Nonaka & Takeuchi 1995).

## Internalization

Explicit to tacit by Internalization (knowledge receiving an application by an individual), enclosed by learning by doing; on the other hand, explicit knowledge becomes part of an individual's knowledge and will be assets for an organization. Internalization is also a procedure of continuous individual and collective reflection and the power to determine connections and recognize patterns and the mental ability to make sense between fields, estimates, and concepts (Nonaka & Takeuchi 1995).

## **CONCEPTUAL FRAMEWORK**

In Figure 1.1 show the concenptual framework of this study. Independent variables from organizational antecedent are human, organization and technology while for dependent variables of knowledge sharing practices are socialization, externalization, combination and internalization.

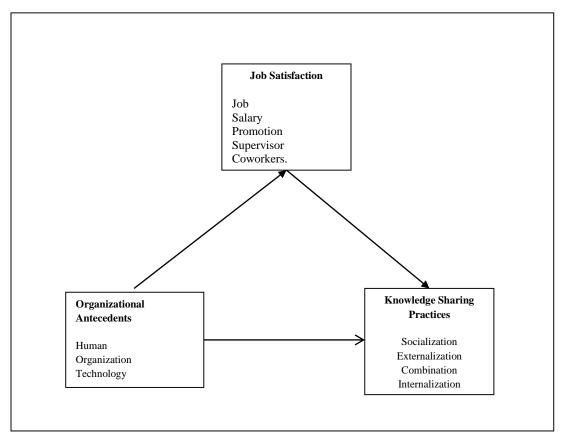


Figure 1.1: Conceptual framework of Organizational Antecedent, Job Satisfaction and Knowledge Sharing Practices

## METHODOLOGY

### **Research Design**

This section discuss the research approach used, strategy of inquiry and research method. In the past, research approaches have multiplied to a point at which investigation or inquires have many choices. For those planning a proposal or plan, researcher suggested that a general framework be adopted to provide direction about all aspects of the subject, from evaluating the general philosophical. This research methodology is a quantitative approach. A survey research design which adapted from the past research were applied. An online survey questionnaire were use to collect data from the academician at MRU.

Structural Equation Modelling (SEM) analysis was used in order to identify that organizational antecedent that influence the knowledge sharing practice among academician at Malaysia Research Universities (MRU). The analysis that used to identify where using Analysis of Moment Structures (AMOS) version 22. The data analysis consists of two phases that are phase one preliminary analysis and phrased to consist of two stages that are stage one and phase two of structural equation modelling. The first stage deals with data screening procedures in parliamentary procedure to secure that data have been correctly enter and see the normality assumption. The second stage is the application of a two stages structural equation modelling process (Anderson and Gerbing 1988).

The two stage approach to SEM analysis is popular in existing research (Anderson and Gerbing 1988; Gerbing and Hamilton 1996; Kaplan 2000). The first stage is to assess the measurement properties of SEM, which involve assessment of uni-dimensionality of each latent variable, model re-specification or modification and test of reliability and validity of measurement properties. The second stage involves specification of the paths relationship between the underlying theoretical latent constructs. Once a good fitting structural model is identified, the structural model is then used for hypothesis testing.

#### Instrument

The instrument is choosing and modify for this study. All points were evaluated on seven-points Likert-type scale where 1 is strongly disagree and 7 strongly agree. There are participants' demographic variables, the organizational antecedents (OA) as independent variables and knowledge sharing practices (KSP) as dependent variables.

A survey instrument shall be circulated to participants. The participants shall receive their survey online that is by a person of the researcher along with a brief oral explanation about the study and the direction on how to complete the survey, by electronic-mail and by stamped mail. The other participant shall receive their survey via email with instructions similar to those participants in person. All survey instruments were online.

# **Participants**

As of the year 2013, Malaysia had twenty universities in the public domain (source from: <u>http://www.moe.gov.my/v/ipta</u>) which was categoriesed in to three groups. The first categorise research universities that consist of five universities, focus universities that consist of 4 universities and comphrensive universities consists of eleven universities. As this study is for research universities there are 5 universities, Table 1.1 shows the numbers of academicians in research universities.

No.	Research Universities	Overall Total
1.	А	2,756
2.	В	1,907
3.	С	2,175
4.	D	1,934
5.	E	2,074
		10,845

Table 1.1: Total Academic Staff at Research Universities.

Source : <u>http://www.moe.gov.my/v/ipta</u>

# **RESULTS AND DISCUSSION**

# **Profile of Respondents**

Table 1.2 shows a profile of respondents. All data is shown in actual figures and percents to facilitate reading. The sample consists of a sum of 369 respondents from the five research universities. The majority of the respondents are Malay (82.9%), followed by Chinese (7.3%), Indian (3%) and, Others (6.8%). The respondents are male (51.5%) and the remaining (48.5%) is female. Almost all of the respondents (95.7%) are Malaysian citizen and (4.3%) or non-citizen. As for age, the majority of the respondents are under 40 years old (49.9%) and between age 41 till 50 years old (28.7%). The respondents mostly have a Doctorate qualification (65.9%) and follow with master qualification (32.8%). Eventually, 44.2 percent of the respondents have work experience of 10 years and above 10 years till 20 years (34.4%), well above 20 years (18.2%).

 Table 1.2: Profile of Respondents

Demographic profile	Number of respondents $(N = 369)$	Valid percentage (%)
Gender :		
Male	190	51.5
Female	179	48.5
Race:		

Malay Chinese	306 27	82.9 7.3
		()
Indian	11	3.0
Others	25	6.8
Research Universities :		
A/1	73	19.8
B/2	74	20.1
C/3	75	20.3
D/4	74	20.1
E/5	73	19.8
Citizen :		
Malaysian	353	95.7
Non-Citizen	16	4.3
Age:		
21-30yrs	24	6.5
31-40yrs	160	43.4
41-50yrs	106	28.7
51-55yrs	54	14.6
Above 56yrs	25	6.8
Marital Status:		
Single	54	14.6
Married	308	83.5
Divorce	7	1.90
Qualification :		
Doctorate	243	65.9
Master	121	32.8
Degree	2	.5
Professional	3	.8
Working Experience :		
Under 1 yr	12	3.3
1-10yrs	163	44.2
11-20yrs	127	34.4
21-30yrs	49	13.3
Above 30 years	18	4.9

Note: Table in parentheses indicate percentage of N

% = percentage

# Validity

Validity is defined as 'the ability of a scale to measure what intended to be measured' (Zikmund 2003, p. 331). Three types of validity namely, content, construct (convergent and discriminant validity) and criterion validity is measured in this research. Content validity is the assessment of the extent content on a scale measures a construct (Malhotra, Agarwal, and Peterson 1996). In order to obtain content validity, careful attention was given in the process of developing the questionnaires. For instance, only validated measurements derived from the literature are used in

this study. Further, the questionnaires went through a back translation process. During this process, comments from experts (practitioners in the industry) on the wording of the items in the questionnaires were analysed. Any ambiguous words or sentences were set. Contingent of the process involved has been explained in Chapter 3. However, realizing the subjective nature of content validity (Zikmund 2003) other validity assessment (construct and criterion) are also applied to validate the constructs in this research. Construct validity is concerned with what the instrument is actually measuring (Churchill 1995). In other words, construct validity is the extent to which a set of measured items actually reflects the latent construct those items are designed to measure (Hair et al. 1998). Construct validity is examined by analyzing both convergent and discriminant validity. According to Sekaran (2003), convergent validity examines whether the measures of the same construct are highly correlated, whereas discriminant validity determines the measures of a construct have not been correlated too highly with other constructs.

In this research, convergent and discriminant validity were analyzed by conducting confirmatory factor analysis (CFA). To establish convergent validity, at a minimum, all factor loadings should be statistically significant and standardized loading estimate should be 0.50 or higher (Hair et al. 1998). In addition, average variance extracted (AVE) is use as an indicator for supporting for having convergent validity (Fornell and Larcker 1981). On the other hand, discriminant validity is established when the estimated correlations between the factors do not exceed 0.85 (Kline 2005). Finally, construct validity is enhanced by assuring that the model goodness-of-fit results obtained from CFA fit to the data adequately. Refer to table 1.3: Summary of Validity Table.

Criterion validity refers to the ability of measures to correlate with other standard measures of the same construct (Zikmund 2003). Criterion validity is synonymous with convergent validity. As such, assessment of convergent validity indirectly indicates that criterion validity is satisfied (Zikmund 1994). In this research, therefore, criterion validity was assumed to be accounted for now convergent validity is satisfied.

 Table 1.3: Summary of Validity Table

1. Convergent Validity:	AVE > 0.50
2. Construct Validity:	All fitness indexes for the models meet the required level
3. Discriminant Validity:	The redundant items are either deleted or constrained as "free parameter", also the correlation between exogenous construct X1 and X2 is lower than 0.85

Source : Hair, 2013

## Reliability

Reliability is defined as 'the degree to which measures are free from random error and therefore yield consistent results' (Zikmund 2003,p.330). The objective of reliability is to minimize the errors and biases in research (Yin 1994). This research employs three methods to assess reliability of the constructs: i) Cronbach's alpha; ii) construct reliability (CR) and iii) average variance extracted (AVE).

Cronbach's alpha is the most common method used to assess reliability (Nunnally 1978; Sekaran 2003). In fact, it has been considered as the first method one should use to assess reliability of a measurement scale (Churchill 1979; Nunnally 1978). Different levels of acceptance have been suggested in the literature. For instance, Nunnally (1978) suggests that alpha should exceed 0.70 to indicate internal consistency. On the other hand, Carmines and Zeller (1979) suggest a level of acceptance of 0.80 for internal consistency. As for new scales, level of 0.60 is consider acceptable (Nunnally and Bernstein 1994). Despite the various views on the level of acceptance, it is generally agreed that an alpha of 0.70 and over is acceptable to indicate internal consistency. Therefore, this research uses 0.60 as the minimum level to indicate the internal consistency of the constructs. Refer to Table 1.4: Summary of Reliability Table.

The internal consistency in this research was also assessed using confirmatory factor analysis (CFA). This is important to ensure that all measures used in this study are reliable and at the same time provides greater confidence to the researcher that the individual items are consistent in their measurements (Hair et al. 1998). The two methods used are construct reliability (CR) and average variance extracted (AVE) as suggested by Fornell and Larcker (1981). Construct reliability (CR) equal to or greater than 0.60 and average variance extracted (AVE) equal to or greater than 0.50 is considered acceptable (Bagozzi and Yi 1988).

1. Internal Reliability:	Cronbach Alpha > 0.70	
2. Composite Reliability:	CR > 0.60	
3. Average Variance Extracted:	AVE > 0.50	
Course Hair 2012		

Table 1.4 : Summary of Reliability Table

Source : Hair, 2013

## Goodness-of-fit Assessment

There are various goodness-of-fit indices to determine the fit of the model. Based on published research, usually there are between four to six fit indices that were used to assess how well models fit the data structure (Medsker, Williams, and Holahan 1994). Wheaton (1987) stresses the importance of using multiple fit indices to assess model fit. Accordingly, Hair (1998) recommended the use of at least three fit indices: 1) absolute fit indices, 2) incremental fit indices and 3) parsimonious fit indices.

An absolute fit index includes chi-square ( $\chi 2$ ), goodness-of-fit (GFI) and root mean square error (RMSEA). Absolute fit indices measures how well the model accounts for observed covariance in the data (Hu and Bentler 1995). The incremental fit indices include comparative fit index (CFI) and normed fit index (NFI). Incremental fit indices compare how well the proposed model

fits the data in relation to a baseline model that assumes independence among all of the variables (Bentler 1990). Lastly, parsimonious fit indices can be measure by normed chi-square ( $\chi 2/df$ ). The following table (Table 1.5) summarizes goodness of fit indices utilized in this study.

Measurement Models (CFA)	<i>x</i> <sup>2</sup>	df	р	GFI	AGFI	NFI	CFI	TLI	RMSEA
Organizational Antecedents	656.729	116	.000	.823	.766	.782	.812	.779	.113
Job Satisfaction	770.78	199	.000	.841	.798	.915	.935	.925.	.088
Knowledge Sharing Practices	529.320	199	.000	.874	.836	.893	.920	.906	.084

Table 1.5: Summary of Goodness-of-Fit Indices of Measurement Model (CFA)

# **Measurement Model for Organizational Antecedent**

The following Table 1.6is the measurement model evaluation for organizational antecedent.

Construct	Items	Standardised Loading	Cronbach's Alpha	Construct Reliability (CR)	Average Variance Extracted (AVE)
OA	BOA3H	0.650	0.793	0.805	0.581
	BOA4H	0.852			
	BOA5H	0.772			
	BOA10	0.779	0.873	0.860	0.501
	BOA2O	0.796			
	BOA3O	0.694			
	BOA4O	0.763			
	BOA5O	0.648			
	BOA6O	0.554			
	BOA7O	0.524			
	BOA1T	0.589	0.767	0.784	0.492
	BOA2T	0.716			
	BOA3T	0.635			

Table 1.6: Measurement Model Evaluation

BOA4T	0.603		
BOA5T	0.694		

#### **Initial Model for Organizational Antecedent**

The three selected organizational antecedent constructs in this study are human, organization and technology. Each of these constructs was measured for human has 5 items, organization has 7 items and technology has 5 items. The measurement models provides the fit for three factors with seventeen items. The chi-square is significant (x – 656.729, df = 113, p=.000). Further, the GFI is .823, AGFI is .766, NFI = .782, CFI = .812, TLI = .779 and RMSEA = .113.

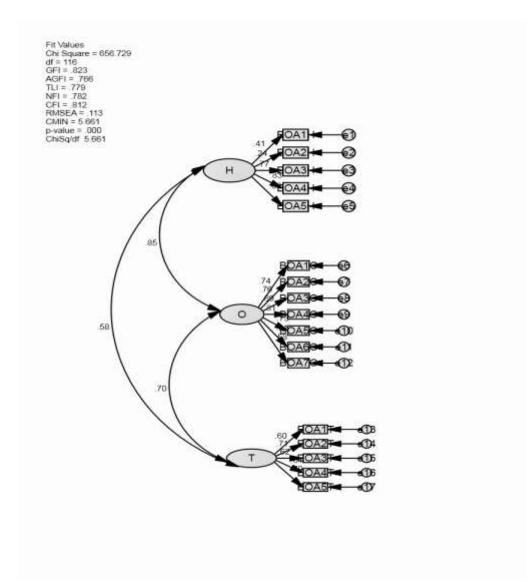


Figure 1.2: Initial Model for Organizational Antecedent

## **Modified Model for Organizational Antecedent**

Examination of standardized residual covariance indicates that items are BOA1H, BOA2H, BOA3O, BOA5O, BOA7O and BOA1T have low values. The decision was to remove these items iteratively. The final modified CFA model of organizational antecedents consists of three items for trait of human, four items for trait of organization and four items for trait of technology. The final CFA model shows a better fit to the data.

The three selected organizational antecedent constructs in this study are human, organization and technology. Each of these constructs was measured for human has 3 items, organization has 4 items and technology has 4 items. The measurement models provides the fit for three factors with eleven items. The chi-square is significant (x - 156.412, df = 41, p=.000). Further, the GFI is .925, AGFI is .880, NFI = .896, CFI = .911, TLI = .909 and RMSEA = .087.

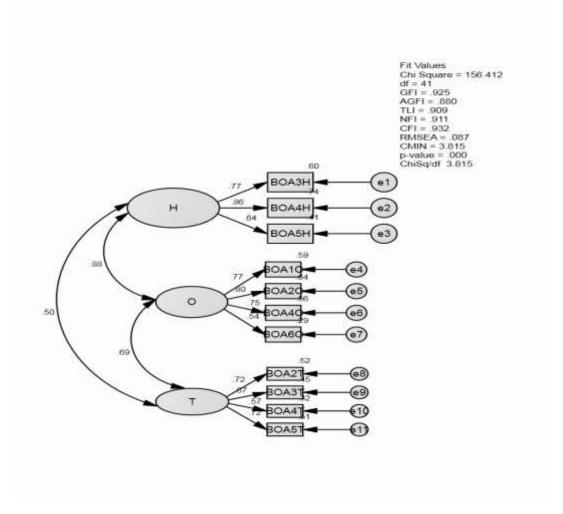


Figure 1.3 Modified Model for Organizational Antecedent

# **Measurement Model for Job Satisfaction**

The following Table 1.7 is the measurement model evaluation for job satisfaction.

Table 1.7: Measurement Model Evaluation for Job Satisfaction

Construct	Items	Standardized	Cronbach's	Construct	Average
		Loading	Alpha	Reliability	Variance
				(CR)	Extracted
		0.077	0.022	0.029	(AVE)
JS	CJS1J	0.877	0.933	0.938	0.753
	CJS2J	0.931			
	CJS3J	0.922			
	CJS4J	0.865			
	CJS5J	0.727			
	CJS1S	0.891	0.933	0.927	0.760
	CJS2S	0.920			
	CJS3S	0.830			
	CJS4S	0.844			
	CJS1P	0.912	0.947	0.958	0.851
	CJS2P	0.929			
	CJS3P	0.926			
	CJS4P	0.923			
	CJS1SP	0.920	0.964	0.971	0.870
	CJS2SP	0.956			
	CJS3SP	0.937			
	CJS4SP	0.940			
	CJS5SP	0.911			
	CJS1CW	0.835	0.936	0.953	0.836
	CJS2CW	0.911			
	CJS3CW	0.949			
	CJS4CW	0.958			

## **Initial Model for Job Satisfaction**

In job satisfaction consist of five selected job satisfaction constructs in this study are job, salary, promotion, supervisor, and co-worker. Each of these constructs was measured for jobs has five items, salary has four items, promotion has four items, supervisor has four items, and co-worker has four items. Referring to figure 1.2: illustration of the final measurement model (CFA) for job satisfaction as that the measurement models provides the fit for twenty-one items. The chi-square is significant (x =770.878, df = 199, p=.000). Further, the GFI is 0.841, AGFI is 0.798, NFI = 0.915, CFI = 0.935, TLI = 0.925 and RMSEA = 0.088.

Examination of standardized residual covariance indicates that there are no items having low values and no items be deleted. The final CFA model shows a better fit to the data.

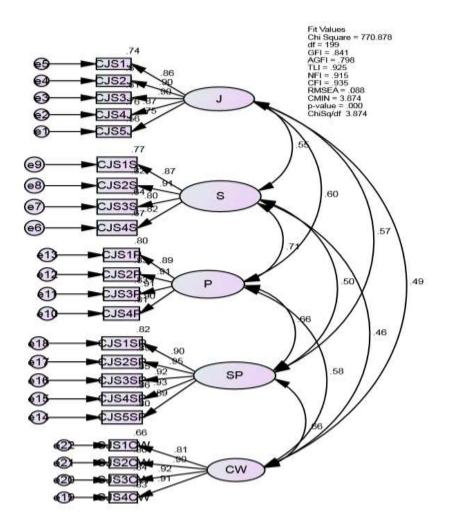


Figure 1.2: Initial Model for Job satisfaction

## **Measurement Model for Knowledge Sharing Practices**

The following Table 1.8 is the measurement model evaluation for knowledge sharing practices. For each constructs with their items showed in the table standardized loading, Cronbach's Alpha, construct reliability (CR) and average varian extracted (AVE).

Constant	<b>T</b> 4	Ctau dand'a 1	Cara alta alta	Constant	<b>A</b>
Construct	Items	Standardised	Cronbach's	Construct	Average
		Loading	Alpha	Reliability	Variance
				(CR)	Extracted
					(AVE)
KSP	EKSP1S	0.626	0.856	0.856	0.499
	EKSP2S	0.735			
	EKPS3S	0.685			
	EKSP4S	0.708			
	EKSP5S	0.767			
	EKSP6S	0.708			
	EKSP1E	0.795	0.893	0.868	0.622
	EKSP2E	0.771			
	EKSP3E	0.865			
	EKSP4E	0.716			
	EKSP1C	0.785	0.868	0.869	0.624
	EKSP2C	0.862			
	EKSP3C	0.725			
	EKSP4C	0.783			
	EKSP1I	0.784	0.854	0.854	0.595
	EKSP2I	0.814			
	EKSP3I	0.797			
	EKSP4I	0.718			

Table 1.8: Measurement Model Evaluation - Knowledge Sharing Practices

## **Initial Model for Knowledge Sharing Practices**

The four constructs and each constructs consist of socialization of 6 items, externalization 4 items, combination 4 items and internalization 4 items . Each of these constructs was measured for. The measurement models provides the fit for four factors with eighteen items. The chi-square is significant (x -529.320, df =146, p=.000). Further, the GFI is .874, AGFI is .836, NFI = .893, CFI = .920, TLI = .906 and RMSEA = .084. There are no items deleted.

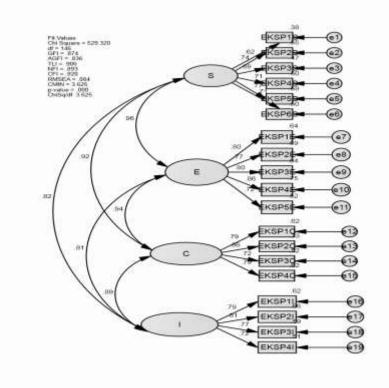
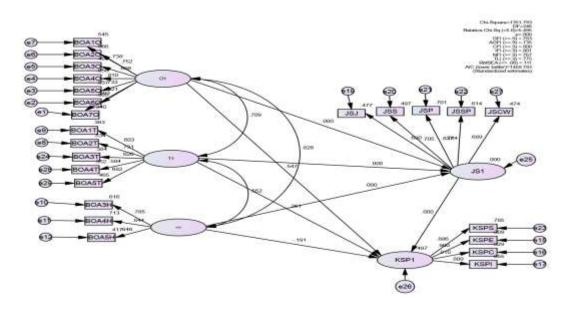


Figure 1.4: Initial Model for Knowledge Sharing Practices

Structural Model for Knowledge Sharing Practices



The analysis of the structural model is conducted by analysis of bootstraping.

Figure 1.5: Structural Model for Knowledge Sharing Practices

## **Testing Mediation of Organizational Antecedent, Job Satisfaction and Knowledge Sharing Practices**

The Table 1.9 show the results of single mediation for organizational antecedent-organization on relationship between job satisfaction and knowledge sharing. Result show that organization antecedent that organization has full mediation relationship between job satisfaction and knowledge sharing practice.

Table1.9: Results of Mediation Test for Organizational Antecedent – Organization between Job Satisfaction and Knowledge Sharing Practice.

			95% Bootstrap BC CI	
Construct	Beta	p	LB	UB
Direct Model				
$OAO \rightarrow KSP$	0.549	0.000		
Full Mediation				
$OAO \rightarrow JSP$	0.194	0.229		

Standard Indirect	0.341	0.003	0.142	0.611
Effect (SIE)				

The Table 1.10 show the results of single mediation for organizational antecedent-human on relationship between job satisfaction and knowledge sharing. Result show that organization antecedent that human has no mediation relationship between job satisfaction and knowledge sharing practice.

Table1.10: Results of Mediation Test for Organizational Antecedent – Humanbetween Job Satisfaction and Knowledge Sharing Practice

Construct	Beta		95% Bootstrap BC Cl	
		р	LB	UB
Direct Model				
OAH → KSP	-0.191	0.075		
Full Mediation				
OAH $ ightarrow$ JSP	-0.092	0.127		
Standard Indirect	-0.028	0.462	-0.140	0.063
Effect (SIE)				

The Table 1.11 show the results of single mediation for organizational antecedent-technology on relationship between job satisfaction and knowledge sharing. Result show that organization antecedent that technology has no mediation relationship between job satisfaction and knowledge sharing practice.

Table1.11: Results of Mediation Test for Organizational Antecedent – Technology between Job Satisfaction and Knowledge Sharing Practice

Construct	Beta	p	95% Bootstrap BC CI	
			LB	UB
Direct Model				
OAT $\rightarrow$ KSP	0.361	0.000		
Full Mediation				
OAT $\rightarrow$ JSP	0.329	0.000		
Standard Indirect	0.196	0.462	-0.026	0.124
Effect (SIE)				

#### CONCLUSION

In this study, as result of organizational antecedent on single mediation show that organization has full mediation relationship between job satisfaction and knowledge sharing practices. While else organizational antecedent for human and technology show no mediaton relationship between job satisfaction and knowledge sharing practice.

#### REFERENCES

- Anderson and Gerbing, (1988). Structural Equation Modeling in practice: a review and recommended two-steps approach. Psychology Bulletin. Vol. 103, No. 3, pp 411-423
- Babbie, E. (1992). The Practice of Social Research (6th ed.). Belmont, CA: Wadsworth.
- Bagozzi and Yi, (1988). On the evaluation of Structural Equation Modeling. Academy of Marketing Science. Journal of Academy of Marketing Science. Spring 1988. Vol 16
- Campbell, D. T. and Fiske, D. W. (1959). Convergent and discriminant validation by the multitrait –multimethod matrix. Psychological Bulletin, 56(1), pp. 81-105.
- Chow, W. S. and Lui, K. H. (2001). Discriminating factors of information systems function performance in Hong Kong firms practicing TQM. International Journal of Operations and Production Management, 21(5/6), pp. 749-771.
- Churchill, (1995). A paradigm for developing better measures of marketing constructs. JMR, Journal of Marketing Research (pre-1986); Feb 1979; 16, 000001; ABI/INFORM Globalpg. 64
- Cohen, J.W. (1988). Statistical power analysis for the behavioral sciences, Hillsdale, NJ: Lawrence Erlbaum Associates.
- Fornell and Larcker, (1981). Evaluating Structural Equation Models with unobserved variables and measurement error. Journal of Marketing Research. Vol 18. No. 1, pp 39-50
- Hair, J. F., R. E. Anderson, R. L. Tatham, and W. C. Black. (1998). Multivariate data analysis. 5th ed. New Jersey: Prentice-Hall International, Inc.
- Hair, J. F., W. C. Black, B. J. Babin, R. E. Anderson, and R. L. Tatham. (2006). Multivariate data analysis. 6th ed. New Jersey: Prentice-Hall International,Inc.
- Hair, J. F., R. B. Bush, and D. J. Ortinau. (2003). Marketing research within a changing information environment. New York,NY: McGraw-Hill.
- Ipe, M. (2003). Knowledge Sharing in Organizations: A Conceptual Framework. Knowledge Management and HRD. Human Resource Development Review, 2(4), 337359.
- Kaplan, D. (2000). Structural equation modeling: Foundations and extensions. Thousand Oaks, CA: Sage Publications.
- Kline, R. B. (1998). Principle and Practice of Structural Modeling. New York: Guilford Press.
- Nonaka, I. (1994). The dynamic theory of organizational knowledge creation. Organization Science, 5(1), 14-37.
- Nonaka, I.,&Takeuchi, H. (1995). The knowledge creating company: HowJapanese companies create the dynamics of innovation. New York: Oxford University Press.
- Nunnally, J. C. (1967). Psychometric theory, New York: McGraw-Hill.
- Nunnally, J. C. (1978). Psychometric Theory. New York: McGraw Hill.
- Pallant, J. (2001). SPSS Survival Manual: A step by step guide to data analysis using SPSS for Windows (Version 10), NSW, Australia: Allen & Unwin.
- Polanyi, M. (1966). The tacit dimension. London: Routledge Kegan Paul.
- Sekaran, U. (2003) Research Methods for Business: A Skill Building Approach.USA: John Wiley and Sons.
- Tabachnick, B.G. & Fidell, L.S. (1996). Using Multivariate statistics, New York: Harper Collins.
- Yeop Abdullah Ibrahim (1994). Human Resource Development for Industrialization.

Malaysian Management Review, 29(1). Available online at http://resources.mim.edu.my/mmr/MA1010.htm

Zikmund, W. G. (1994). Business research methods. 4th ed. Fort Worth: Dryden. (2003). Exploring marketing research. Cincinnati,Ohio: Thomson/South-Western.